Axya Digital Procurement KPI reporting: Buyer company ABC Inc.

Current report generated on: 2023-03-01

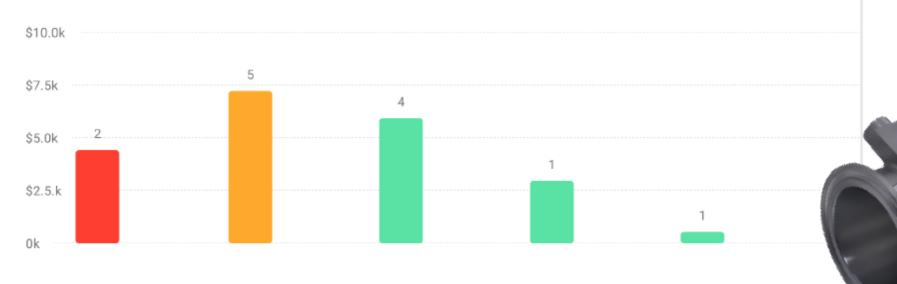
Last report: 2023-02-01

Period of analysis: February 2023 and variations since last report

Special Appendix: Suppliers scorecard for Project A

Active contracts 200	Active orders 42	Active requests 51
- Filter		

Numbers of Profile Views Compared to Your Competitors



What Visitors Clicked on The Most Compared to Other Profiles



- Raw Materials
- Equipment and Machinery
- Utilities & Energy
- Transportation and Logistics
- Maintenance and Repairs
- Tooling
- Outsourcing
- Insurance



Section 1: KPI Overview

RFQ Processing KPIs in February 2023

Avg. processing time

↑13.5

Work days

Avg. supplier targeted per closed PN

↑**2.8**

Targeted supplier per closed PN

Avg. replies per closed PN

↑ 2.2 **(**80%**)**

Replies per closed PN

Supplier Quoting Performance KPIs

Team's Throughput in February 2023

Avg. processing time

Work days (*AVG. OVER 17

QUOTES SUBMITTED)

Avg. supplier targeted per closed PN

↑ **5**.5

Targeted supplier per closed PNs (*AVG. OVER 33 QUOTES SUBMITTED) Main active suppliers in Feb. 2023

Supplier A (MA, SM)

Supplier B (MA)

Supplier C (SM)

Supplier D

*All time data with variation s

1 1 8.5

RFQ Creation

↓31

PNs sent in RFQ

Avg. supplier targeted per closed PN

↓48

Closed PNs

- 1 Metric is increasing
- Metric is stable
- ↓ Metric is decreasing

Above or on target Just below target Significantly below target

Avg. quotes per closed pn

↑ 1.8 (64%)

Quotes per closed PN

	Quote rate* (% of PNs that have been quoted)	Conversion rate* (% of PNs contracted out of those quoted)
	61% (-2%)	64% (-3%)
	61% (-1%)	96% (+1%)
	41% (+1%)	54% (+3%)
	90%	100%
since last report in pa	arenthesis	Even Distribution



Section 2: RFQ Processing KPIs (1/4)

RFQ Processing metrics in February 2023

PN Closing

↓48 **Closed PNs** Avg. processed time

13.5

Work days

Processing time on closed PNs based on closing date



As for the 48 PNs closed in February 2023...

DTR period

-1.5Work days from RFQ creation to dwg received

Avg. supplier targeted per closed PN

1.0 €

Work days from dwg received to last quote

Decision making period

↓4.0

Work days from last quote to closing



Section 2: RFQ Processing KPIs (2/4)

Supplier engagement over the PNs closed in February 2023

Avg. supplier targeted per closed PN

↑ **2.8**

Targeted supplier per closed PN

Avg. replies per closed PN

↑ **2.2 (80%)**

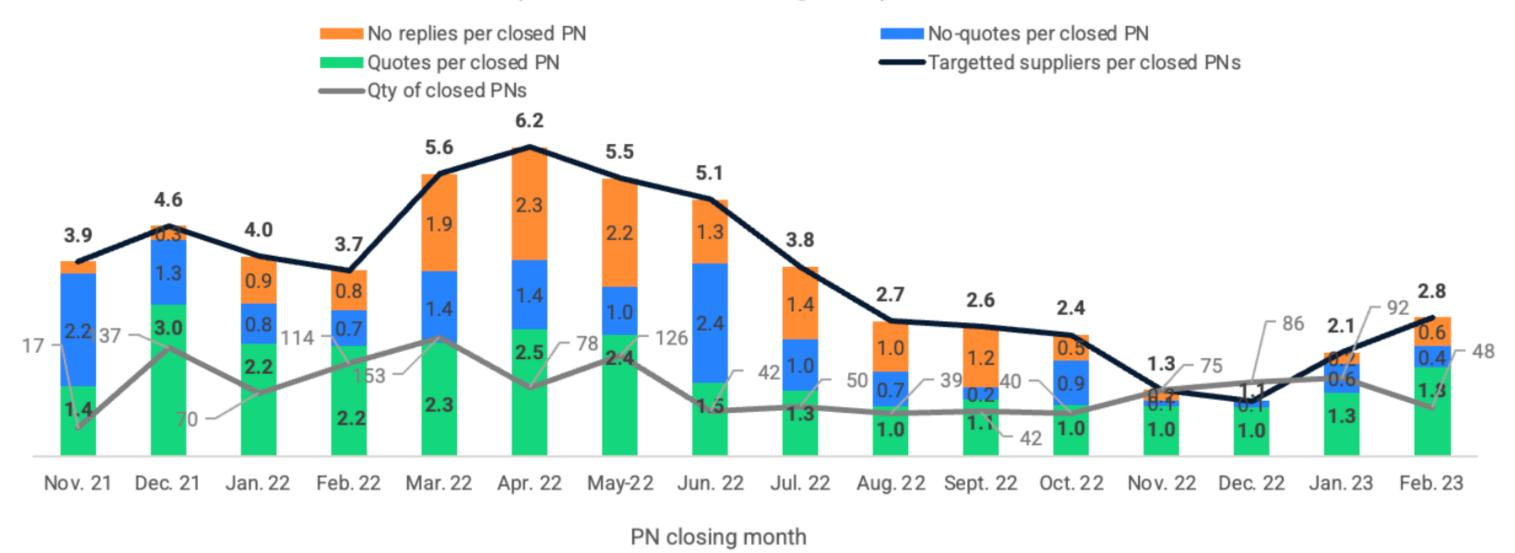
Replies per closed PN

Avg. quotes per closed pn

↑ 1.8 (64%)

Quotes per closed PN

Average supplier replies per closed PNs (Based on the closing date)



Section 2: RFQ Processing KPIs (3/4)

Supplier engagement over the PNs closed in February 2023

Avg. supplier targeted per closed PN

n/a

No closed SM PN

Avg. quotes per closed PN Sheet Metal parts

1.0

Avg. replies on 1 closed PN

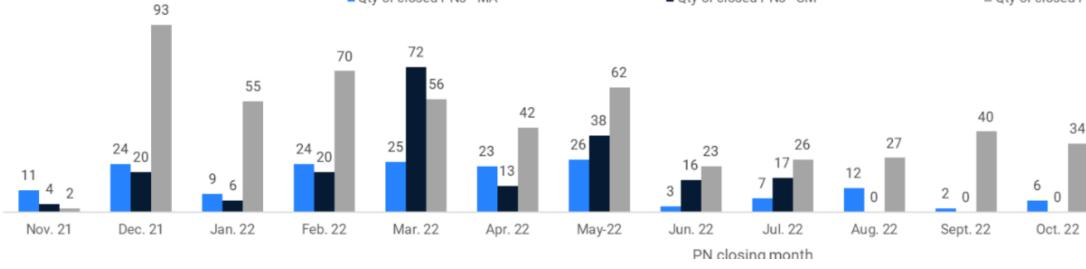
Avg. quotes per closed PN No process tag

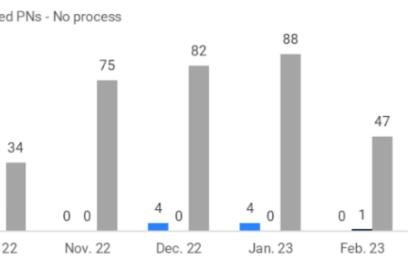
1.8 ↑

Avg. replies on 47 closed PN

Average supplier quotes per closed PNs based on the main process (Based on the closing date)







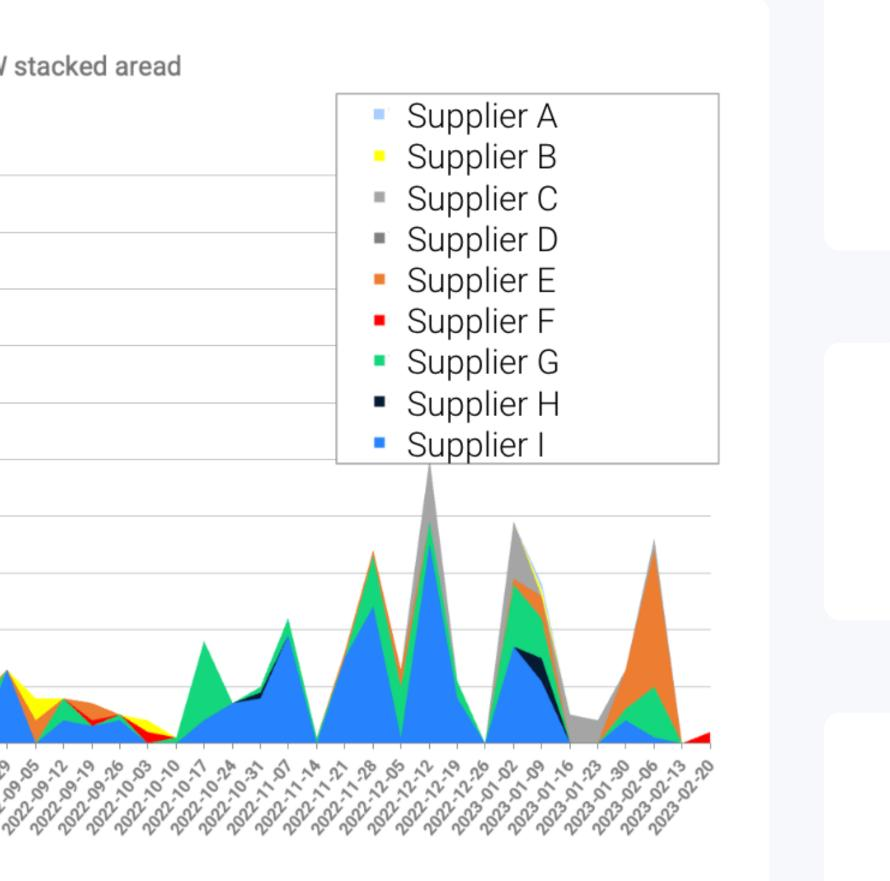
Section 2: RFQ Processing KPIs (4/4)

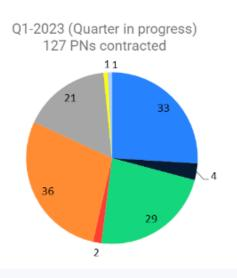
Contracted PNs distribution through supplier network (amount of PNs contracted to each suppliers)

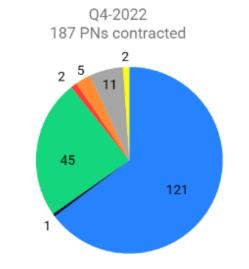
Qty of contracted PNs

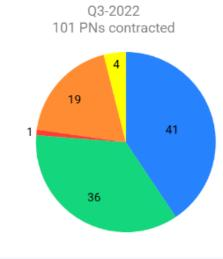
Amount of contracted PNs per supplier WoW stacked aread

PN closing week



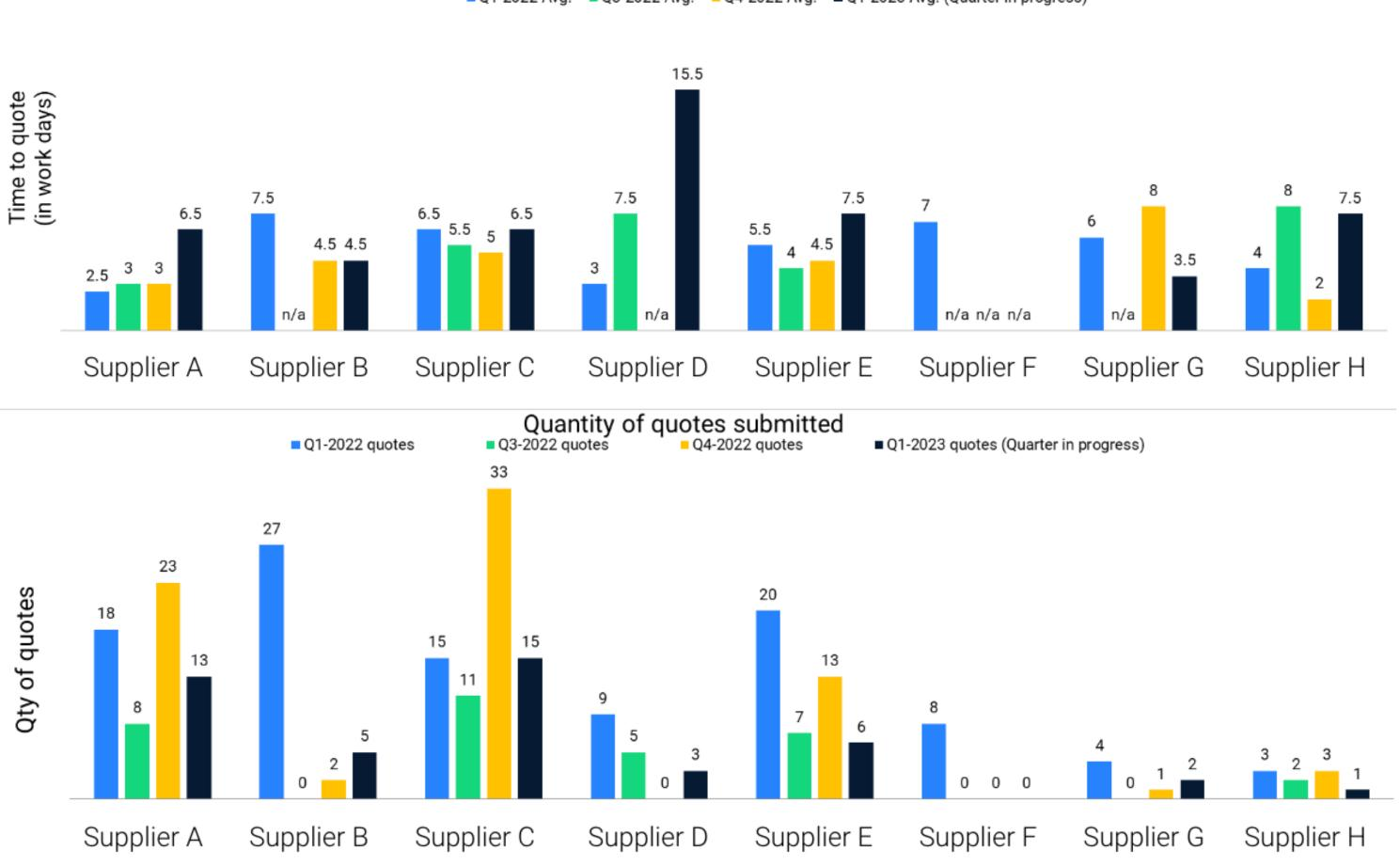






Section 3 : Supplier Quoting Performance KPIs (1/3)

Average quote response time per suppliers per quarter (Across all processes and once files are recived)



Q1-2022 Avg. Q3-2022 Avg. Q4-2022 Avg. Q1-2023 Avg. (Quarter in progress)

Supplier network avg. quote response time

Avg. processing time

18.5

Work days (*AVG. OVER 17 QUOTES SUBMITTED)

Avg. supplier targeted per closed PN

↑ 5.5

Targeted supplier per closed PNs (*AVG. OVER 33 QUOTES SUBMITTED)

Section 3 : Supplier Quoting Performance KPIs (2/3)

Main supplier activity summary : Quarterly metrics

(All data is reported on the RFQ creation date to allow direct comparison and rates calculation)

	Qty of PNs sent in RFQ (based on the RFQ creation date)		Quote rate (% of PNs that have been quoted, based on the RFQ creation date)			PNs awarded (Based on RFQ creation date)			Conversion rate (% of PNs contracted out of those quoted, based on the F creation date)			
Supplier Name	Q3-2022	Q4-2022	Q1-2023 (In progress)	Q3-2022	Q4-2022	Q1-2023 (In progress)	Q3-2022	Q4-2022	Q1-2023 (In progress)	Q3-2022	Q4-2022	Q1-2((In progre
Supplier A (MA, SM)	18	38	41	61%	5%	83%	3	-	2	27%	-	13%
Supplier B (SM)	51	53	78	35%	42%	55%	9	19	25	50%	86%	81%
Supplier C (MA, SM)	2	25	17	0%	64%	44%	-	5	-	-	31%	-
Supplier D (MA, SM)	58	92	78	48%	92%	78%	26	53	10	96%	64%	22%
Supplier E (MA)	24	185	58	44%	79%	53%	24	151	23	100%	100%	96%

Legend: MA = Machining SM = Sheet Metal




Section 3 : Supplier Quoting Performance KPIs (3/3)

Supplier activity summary : all-time data with last report variation shown as reference in parenthesis

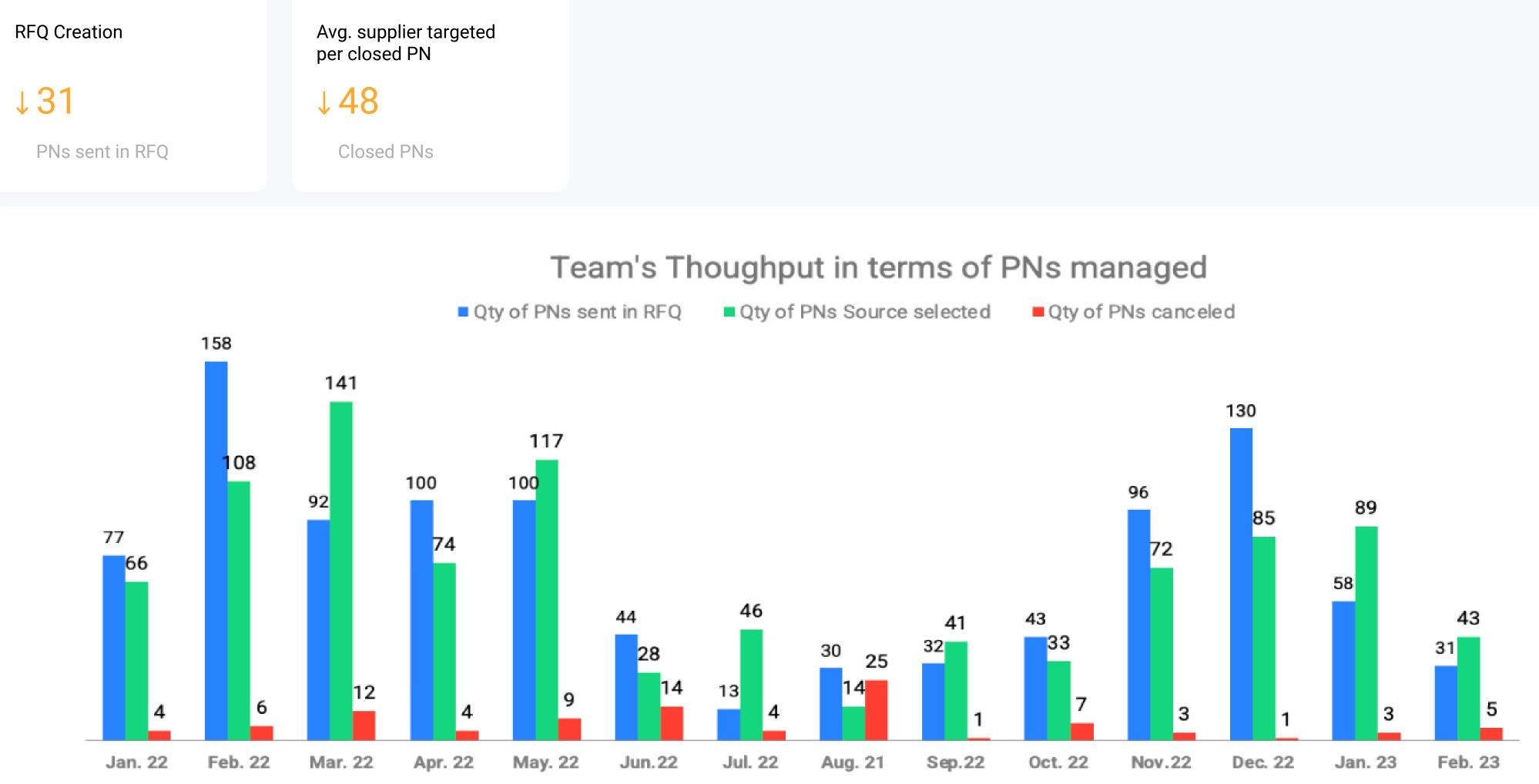
Supplier Name	Qty of PNs sent in RFQ	Qty of PNs quoted	Quote rate (% of PNs that have been quoted)	Qty of contracted PNs	Conversion rate (% of PNs contracted out of those quoted)	Estimated contracted val (\$USD)
Supplier A (MA, SM)	725 (+7)	469	64% (-2%)	95	20%	\$591,205
Supplier B (MA, SM)	990 (+21)	619 (+13)	61% (-2%)	392 (+ 9)	64% (-3%)	\$1,885,029 (+35,280\$
Supplier C (MA, SM)	852 (+23)	236 (+3)	25% (-3%)	36 (+2)	15%	\$293,036 (+9,013\$)
Supplier D (SM)	395	172	43%	3	2%	\$2,841
Supplier E (MA)	656 (+27)	408 (+17)	61% (-1%)	378 (+6)	96% (+1%)	\$1,003,003 (+32,391\$
Supplier F (SM)	701 (+21)	292 (+30)	41% (+1%)	157 (+24)	54% (+3%)	\$478,878 (+48,263\$
Supplier G (SM)	137 (+4)	43	31% (-1%)	5	13%	\$110,692
Supplier H (MA)	163	32	20%	2	<mark>6</mark> %	\$14,953
Supplier I	32	29	90%	29 (+2)	100%	\$125,157 (+2,170\$)

Legend: MA = Machining SM = Sheet Metal

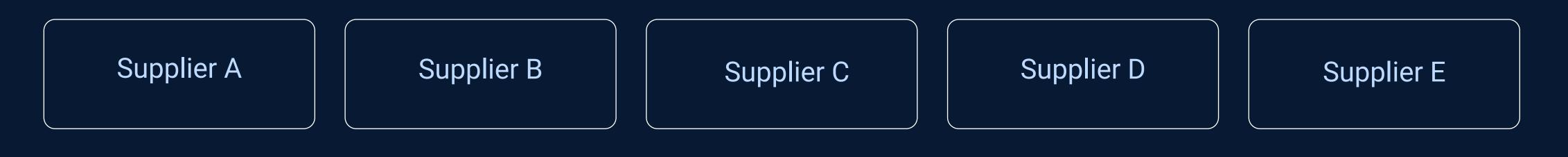


Section 4 : Team's Throughput

Team's Throughput in February 2023



Supplier metrics 5 main suppliers Scoped on Project A



Combined -for Project A- they represent...

98.2 of sourced parts 93

APPENDIX

of contracted NRC

86 of contracted unit cost per project

Project A Supplier Performance Card - Supplier A

Key KPIs (All-time data, Project A scope)

Supplier A

Total estimated GMV : \$579,215 USD

Parts targeted : 441 PNs

Parts response rate : 87%

Part quote rate : 56%

Quote response time : 4.6 work days

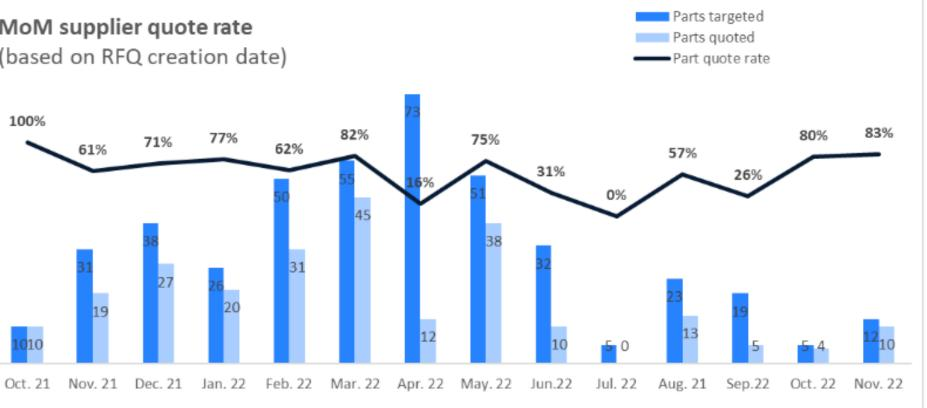
PN contracted : 222

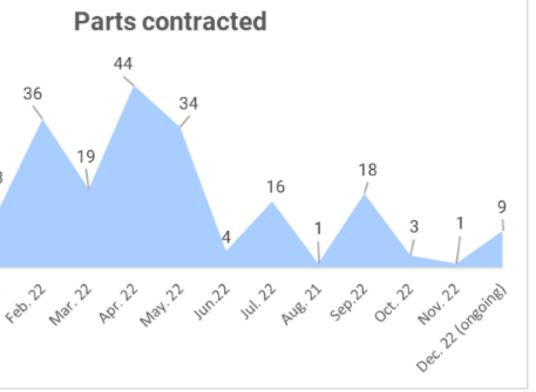
PN conversion rate : 91%

NRC contracted : **\$47,647 USD**

Unit cost per product contracted : **\$87,896 USD**









Project A Supplier Performance Card -Supplier B

Key KPIs (All-time data, Project A scope)

Supplier B

Total estimated GMV : **\$914,436 USD**

Parts targeted : 731 PNs

Parts response rate : 69%

Part quote rate : 56%

Quote response time : 7.9 work days

PN contracted : 226

PN conversion rate : 56%

NRC contracted : \$108,626 USD

Unit cost per product contracted : **\$132,017 USD**



Project A Supplier Performance Card -Supplier C

Key KPIs (All-time data, Project A scope)

Supplier C

Total estimated GMV : **\$208,211 USD**

Parts targeted : 666 PNs

Parts response rate : 52%

Part quote rate : 20%

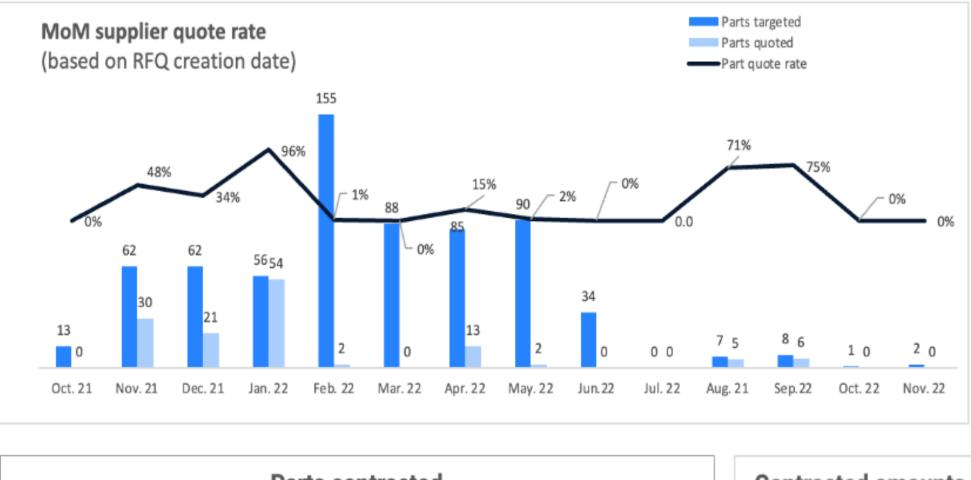
Quote response time : **3.4 work days**

PN contracted : 22

PN conversion rate : 17%

NRC contracted : **\$58,000 USD**

Unit cost per product contracted : \$24,306 USD





Project A Supplier Performance Card -Supplier D

Key KPIs (All-time data, Project A scope)

Supplier D

Total estimated GMV : \$468,241 USD

Parts targeted : 576 PNs

Parts response rate : 81%

Part quote rate : 62%

Quote response time : 7.7 work days

PN contracted : 88

PN conversion rate : 25%

NRC contracted : \$120,044 USD

Unit cost per product contracted : \$58,050 USD



Project A Supplier Performance Card -Supplier E

Key KPIs (All-time data, Project A scope)

Supplier E

Total estimated GMV : \$468,241 USD

Parts targeted : 576 PNs

Parts response rate : 81%

Part quote rate : 62%

Quote response time : 7.7 work days

PN contracted : 88

PN conversion rate : 25%

NRC contracted : \$120,044 USD

Unit cost per product contracted : **\$58,050 USD**

